
25th Annual Scientific Meeting July 7–9, 2016

Centro Cultural de Belém, Lisbon, Portugal



European College of Veterinary Surgeons

Welcome to Lisbon – welcome to Portugal!

Dear Friends.

We would like to give you a warm welcome to Lisbon and Portugal!

We are very pleased to be hosting the 25th ECVS Annual Scientific Meeting in Lisbon where the twenty fifth anniversary of our college will be celebrated! This is a time and a great place to do it.

We are excited to be able to host this meeting at the Belém Cultural Centre (CCB), which is an impressive modern building and the main culture hub of the city. Belém is by the river and in the heart of Lisbon where a diversity of touristic and cultural attractions are located. It is also the home of the Portuguese School of Equestrian Art where you can see Lusitano horses performing daily.

The Scientific programme has been carefully tailored to match the occasion with a great mix of invited speakers and an exciting variety of free communication and poster sessions which will make this a real meeting of friends and science.

Lisbon is a fascinating and beautiful city! The international airport is located near the city centre; public transportation is excellent and taxis are affordable and will easily take you everywhere. You will have time to visit the city monuments, explore the different "bairros", relax by the river or take the train to the beach!! We strongly recommend you make a short holiday out of this trip before or after the meeting.

The closing dinner and party will be within the cloisters of the old royal palace in Terreiro do Paço where you will be able to enjoy the best of Portuguese food and wine as well as an ECVS performance especially put together for the occasion.....(you will need to attend to discover more but we can assure you, it will not disappoint).

We have also prepared a diverse and interesting partners' programme for those interested to explore two main cultural sites near Lisbon: Sintra village is a UNESCO world heritage site and forms one of the most spectacular cultural sceneries in Europe full of castles and palaces that are so enchanting that they all seem to come straight from fantasy books. A visit to the coastal village of Cascais or a morning at Guincho beach are also programed to enthuse your family or friends to join us in Lisbon.

We are very proud to host you in our city - Lisbon -, and we hope you will take home wonderful memories of this beautiful, historic and livable place!

Susana Monteiro, Luís Lamas, Ana Marques and David Vicente





Gold Sponsor



We would like to thank all our sponsors and exhibitors for their support and presence during the 25th Annual Scientific Meeting at the Centro Cultural de Belém, Lisbon, Portugal

- AOVET, Switzerland
- Advanced Monitors Corporation, USA
- Arthrex Vet Systems, Germany
- Arthramid Labs, France
- Bio Medtrix LLC. USA
- Everost Inc., USA
- DePuy Synthes, Switzerland
- Dr. Fritz GmbH, Germany
- Freelance-Surgical Co.UK, United Kingdom
- Hallmarq Veterinary Imaging Ltd. United Kingdom
- Infiniti Medical, USA
- Intrauma S.R.L., Italy
- Karl Storz GmbH + Co KG, Germany

- K-Laser, USA
- Kyon, Switzerland
- Medtronic, France
- MediVet Products, Inc., USA
- Orthomed UK Ltd., United Kingdom
- Rita Leibinger Medical, Germany
- Securos Europe GmbH, Germany
- Veterinary Instrumentation, United Kingdom
- Vétoquinol SA, France
- VETRIX, USA
- VetZ GmbH, Germany
- VIN, USA

General Information

Meeting venue

Centro Cultural de Belém, Lisbon Portugal

During the meeting you may reach the ECVS office as follows: mobile: +41 (0)79 645 83 00 or by email info@ecvs.org

ECVS 25th Annual Scientific Meeting at the Centro Cultural de Belém, Lisbon, Portugal

		before M	lay 31	after May 31
ECVS/ACVS Diplomate	€	510		€610
Non member	€	600.–		€700
ECVS Resident/Trainee/Examinee	€	380		€480
Post graduate / PhD students	€	430		€530
Meet the expert / lunch sessions	€	75.–		
Saturday evening – Farewell Get together – ticket for spouse / children up to 11 years		€	110 / € 60	
For registration on site we will charge an additional		€	30.–	

The registration fee to the Annual Scientific Meeting includes for one person:

- Admission to the 25th Annual Scientific Meeting of the ECVS
- Scientific proceedings available online
- Certificate of attendance
- Coffee/tea breaks
- Lunch during meeting (2)

- Thursday evening Welcome cocktail at the CCB please confirm your presence
- Friday evening Boat cruise and free evening to explore Lisbon confirm your presence for the cruise on the Tejo
- Saturday evening Farewell Party please confirm your presence

Small animal – Pre congress activites – Thursday July 7

Wet lab	before May 31	after May 31
Storz – laparoscopy	€ 750.–	€ 820.–
Dry labs		
Infiniti Medical – Tracheal and urethral stenting	€ 250.–	€ 300
 Infiniti Medical – Stapling and NPWT (Negative presssure wound therapy) 	€ 200.–	€ 250.–

Resident training session

- ECVS Examination what to expect?
- Case discussion orthopaedic and soft tissue cases on Thursday € 50.—

Large animals – Pre congress activites – Wednesday July 6 and Thursday July 7

Wet labs - Wednesday

• Equine arthroscopy, bursoscopy and tenoscopy

€ 750.–

€ 820.-

• Equine upper respiratory endoscopy and laser suergery

€ 750.–

Resident training session - Thursday

- ECVS Examination what to expect?
- Case discussion orthopaedic and soft tissue cases

€ 50.-

For detailed information please refer to www.ecvs.org and make your reservation and payment online!

Payment

Registration is valid when fees are paid! We accept payment by: Master - and Visa Card (€) or by Bank transfer in € (Euro) to the following account:

- European College of Veterinary Surgeons at Union Bank of Switzerland UBS, 8050 Zurich Oerlikon, Switzerland
- Euro account IBAN (International bank account number): CH07 0026 9269 8001 3802 M | BIC/SWIFT Code: UBSWCHZH80A

Registration fees are quoted in Euro

Cancellation – reimbursement of fees: 50% until June 15, 2016 / 0% after June 15, 2016.

For any information or queries please contact:

ECVS office, c/o Vetsuisse Faculty University Zurich, Winterthurerstrasse 260, CH-8057 Zurich, Switzerland, phone: +41-44-635 8408 / fax: +41-44-313 03 84

General regulations

Accreditation: Accreditation varies from country to country.

Intellectual property: Congress materials, presentations, and case studies are the intellectual property of the presenting authors. All rights are reserved.

Recording, photographing, or copying of lectures is absolutely forbidden. Participants violating intellectual property will be dismissed.

The ECVS reserves the right to film, photograph, and audio record during their events. Participants must understand that in this context they may appear in these recorded materials. The ECVS assumes participants agree that these recorded materials may be used for ECVS marketing and other purposes, and made available to the public.

Security: Wearing of a name tag is compulsory to enter the CCB and the lecture halls.

No insurance. The ECVS does not take out insurance to cover any individual against accidents, thefts or other risks.

Mobile phone use: Mobile phone use is not allowed in the lecture halls and in other rooms during lectures. Please be considerate of others by turning off your mobile phone.

Dress code: Casual

Programme for partners

(please make your reservation directly online, for information please contact - Judith Huettl: jhuettl-hohl@vetclinics.uzh.ch)

Friday | 8th July | Sintra Tour (9h00-15h30)

min 15 Persons

70€

Sintra is one of Portugal's most beautiful destinations. You will take the bus directly to the stunning Pena Palace and get to know the luxurious gardens and the extravagant mixture of colors and stone cavings of this XIX century monument. Our trip will take you then to the lovely city center of Sintra for lunch and the visit of the National Palace of Sintra. Lunch, transportation, monuments entrance and guide are included.

Saturday | 9th July | Lisbon Coast Tour (9h00-15h30)

min 15 Persons

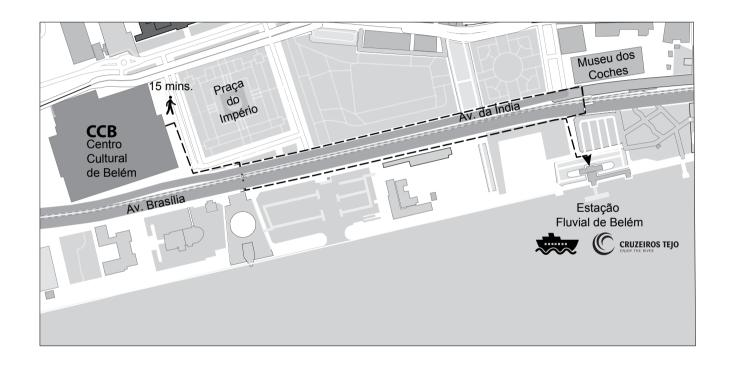
20€

Cascais is a charming old fishing village that has become a sophisticated town. There are small museums, cool gardens and a beautiful marina. Its golden beaches attracts sun-worshipping holidaymakers that will come to splash in the ocean so don't expect to get much sand to yourself at the weekend. Instead, if you want to taste the ocean breeze and the massive atlantic waves you will love Guincho beach, situated on the westward facing side of the Lisbon coastline. This will provide a remote and wild setting. Transportation and guide are included; lunch is optional (20€).

AVENIDA DA ÍNDIA

RUA BARTOLOMEU DIAS

Transfer will take around 30 minutes - please note the first boat will leave at 19.15 h







N.° 711 | 714 | 728 | 732 | 735 | 736 | 759 | 760 | 781 | 782 | 794



Terreiro do Paço (Blue Line) | Baixa-Chiado (Green Line)



N.º15 | 28



Small animal programme 25th Annual Scientific Meeting July 7–9, 2016



Thursday, 7 July

Pre-congress labs

UNIVERSITY OF LISBON

08:00-12:00 Tracheal, urethral & ureteral stenting lab - dry lab supported by Infiniti Medical
 B. Culp
 13:00-15:30 Technologies in negative pressure wound therapy (NPWT) & surgical stapling - dry lab supported by Infiniti Medical
 B. Culp
 08:00-16:00 Small animal laparascopy - wet lab supported by Karl Storz GmbH & Co. KG
 B. van Goethem, M. Jimenez Pelaez

Resident sessions

CENTRO CI	ULTURAL D	E BELÉM –	ALMADA N	EGREIROS
-----------	-----------	-----------	----------	-----------------

13:00-14:00 ECVS Examination: What to expect?
R. Whitelock and G. Chanoit

14:00-15:00 Soft tissue case discussion
G. Chanoit

15:00-16:00 Orthopaedic case discussion

R. Whitelock

Thursday, 7 July

Start of the main programme

CENTRO CULTURAL DE BELÉM - FOYER EUGÉNIO DE ANDRADE

15:00-16:45 Registration

Opening Session - State of the art

GRANDE AUDITÓRIO

Chair: A. Martens

16:45-17:45 Current challenges in orthopedic surgery

Dr. Jacinto Monteiro

Resident Forum Orthopaedic

GRANDE AUDITÓRIO

Chair: M. Owen

18:00-18:15 Discrepancy between the desired radiographic advancement and true advancement required for patellar tendon-tibial plateau angle reduction to the ideal 90° using the modified Maquet technique in dogs

FA Pillard

Discussant M Ness

18:15-18:30 Improving the accuracy of drilling for transcondylar screw placement in the treatment of canine humeral intercondylar fissure using a custom guide: an experimental study

A. Murdoch

Discussant: A. Moores

Resident Forum Soft tissue

ALMADA NEGREIROS

Chair: V. Lipscomb

18:00-18:15 Comparison of antibacterial efficiacy of standard negative pressure wound therapy (NPWT) and negative pressure wound therapy with instillation (NPWTi) in the dog.

M.C. Nolff Discussant: H. Brissot

18:15-18:30 Negative pressurewound therapy using polyvinyl alcohol foam to support full-thickness mesh skin grafts in dogs

M Or

Discussant: C. Poncet

18:30-18:45 Evaluation of the effect of an intra-articular injection of mesenchymal stem cells on the musculoskeletal status of dogs operated by tibial plateau leveling osteotomy for a cranial cruciate ligament rupture

Q. Cabon Discussant: D. Spreng

18:45-19:00 Evaluation of intra- and inter-observer variability of a radiographic stifle osteo-arthrosis scoring system in dogs

M. Wessely Discussant: A. Fischer

19:00-19:15 Plate-rod constructs for tibial fractures in cats: an anatomical study

S. Vincenti Discussant: K. Voss

19:15-19:30 Safety and accuracy of arthroscopic medial glenohumeral ligament and subscapularis tendon repair using knotless anchors: a cadaveric study in dogs

A. Penelas Discussant: P. Winkels

19:30-19:45 Patellar ligament load following tibial tuberosity distalization and femoral ostectomy: A canine *ex vivo* study

J. Drew Discussant: R. Boudrieau

19:45-20:00 Coloured indicator undergloves increase the detection of glove perforations by surgeons during small animal orthopaedic

surgery

L. Maekin Discussant: I. Jopp

18:30-18:45 Feline ureterolithiasis: comparison between double pigtail ureteral stent and subcutaneous ureteral bypass device in 50 cats

C. Deroy Discussant: Z. Halfacree

18:45-19:00 Comparison of use of Ligasure versus a standard technique for tonsillectomy in brachycephalic obstructive airway syndrome

A. Belch Discussant: G. Dupré

19:00-19:15 Influence of Veress needle types and implantation sites on peritoneal tenting: A comparative study in cadaveric dogs

K. Leschnik Discussant: M. Jimenez Pelaez

19:15-19:30 Cordless SonicisionTM ultrasonic dissector versus LigasureTM bipolar vessel sealer for laparoscopic ovariectomy in dogs.

A. Spillebeen Discussant: S. Baines

19:30-19:45 The effect of abdominal lavage solution temperature on core body temperature in cats and dogs of up to 10kg mass undergoing coeliotomy

D.C. Barnes Discussant: C. Shales

19:45-20:00 Histological analysis of thermal damage caused by vessel sealing during open ovariectomy in dogs

N. Devriendt Discussant: G. Chanoit

20:00-20:15 Biomechanical comparison of feline coeliotomy closure

F. Reina Discussant: L. Findji

Welcome get together

CENTRO CULTURAL DE BELÉM



Friday, 8 July

Orthopaedic surgery

GRANDE AUDITÓRIO

Injury and disease in working and performance dogs - part I

Chair: A Pozzi

08:30-09:00 Injuries to the distal skeleton in sporting dogs- carpus

A Piras

09:00-09:30 Injuries to the distal skeleton in sporting dogs-tarsus

A. Piras

09:30-10:00 Is there a role for arthroscopy in performance/working dogs?

P Winkels

10:00-10:30 Discussion

10:30-11.00 COFFEE BREAK

Injury and disease in working and performance dogs - part II

Chair: M Owen

11:00-11:30 Humeral condylar fissure

A. Moores

11:30-12:00 Early intervention for elbow dysplasia if changes are detected upon screening A. Vezzoni

Trauma and critical care

SOPHIA DE MELLO BREYNER

Trauma management

Chair: V. Lipscomb

08:30-09:00 The future of critical care medicine and trauma management in small animals

D Chan

09:00-09:30 Polytrauma cases - when to cut and when to wait

D Chan

09:30-10:15 How to learn from my mistakes... major skin trauma reconstruction disasters! D Holt

10:15-10:30 Discussion and questions

10:30-11.00 COFFEE BREAK

Chair: V. Lipscomb

11:00-11:45 Abdominal trauma: intra:operative decisions and options for reconstruction

D. Holt

11:45-12:30 Thoracic trauma: penetrating injuries and thoracic bite wounds

7 Halfacree

12:30-13:00 Nutritional support and decisiong making for the post-op trauma patient D Chan

Soft tissue surgery – ECVS & VSSO

AI MADA NEGREIROS

Surgical margins

Chair: N Bacon

Tumour margins: a pathologist's 8:30-9:00 perspective

T. Scase

Tumour margins: a veterinary 9.00-9.30 perspective

P Buracco

9:30-10:00 Tumour margins: a medical and radiation perspective

M. Zandvliet

10:00-10:30 Round table discussion

N. Bacon, T. Scase, P. Buracco, M. Zandyliet

10:30-11:00 COFFEE BREAK

Lower urinary tract neoplasia

Chair: H. L'Eplattenier

11:00-11:45 Lower urinary tract cancer: minimallyinvasive image-guided interventions

B. Culp

11:45-12:30 Lower urinary tract cancer: maximally invasive therapies

G. Romanelli



12:00–12:30 Influence of joint disease on the performance of gundogs

J. Houlton

12:30-13:00 **Discussion**

13:00-13:15 **Discussion**

13:15-14:30 LUNCH BREAK

12:30-13:15 Lower urinary tract cancer: adjuvant therapies

M. Zandvliet

13:15-14:30 LUNCH BREAK

13:00-14:15 LUNCH BREAK

COTTINELLI TELMO

13:15-14:00 Meet the expert – Problem solving in *Zurich* total hip replacement

A. Vezzoni

DACIANO DA COSTA

13:15-14:00 Meet the expert – Ureteral obstructions: Evaluation of current available image-guided techniques (stents and SUBs)

B. Culp

GRANDE AUDITÓRIO

13:20-13:50 Information session for residents and supervisors: credentials / grants / exam



Orthopaedic

GRANDE AUDITÓRIO

Injury and disease in working and performance dogs – part III

Chair: P. Winkels

14:15-14:45 Muscle injuries and their consequence (Pathophysiology)

C 7ink

14:45-15:15 Muscle injuries of the forelimb (infraspinatus, tricpes..)

I. Calvo - presented by P. Lafuente

15:15-15:45 Muscle injuries of the hindlimb (insertion gastronemius, iliopsoas, ..)

R. Whitelock

15:45-16:00 Discussion

16:00-16:30 COFFEE BREAK

Trauma and critical care

SOPHIA DE MELLO BREYNER

Traumatology and orthopaedics I

Chair: E. Schnabl-Feichter

14:30-14:55 High velocity injuries to the appendicular skeleton

L. Guiot

14:55-15:20 Spinal trauma repair strategies for orthpaedic surgeons

M Ness

15:20-15:45 TEP as a possibility for fracture repair

15:45-16:00 Discussion

16:00-16:30 COFFEE BREAK

Traumatology and orthopaedics II

Chair: M. Owen

16:30-17:15 Disaster round – fracture repair I

17:15-18:00 Disaster round – fracture repair II

18:00-18:15 Discussion

Soft tissue surgery

ALMADA NEGREIROS

VSSO consensus update: The big 3

Chair: J. Kirpensteijn

14:30-15:00 Osteosarcoma

N. Bacon

15:00-15:30 Mast cell tumour

B. Culp

15:30-16:00 Melanoma

J. Kirpensteijn

16:00-16:30 **COFFEE BREAK**



Short communications orthopaedics

GRANDE AUDITÓRIO

Chair: E. Comerford

16:30-16:45 Agreement between radiographic and anatomic patellar tendon-tibil plateau angles for tuberisoty advancement determination and cage size recommendation in dogs

F.A. Pillard

16:45-17:00 Metallic ion release from corrosion of cast stainless steel TPLO implants is implicated in osteosarcoma development in dogs: a focal electrochemical analzsis

R. Boudrieau

17:00-17:15 Tibial plateau levelling osteotomy and lateral fabellotibial suture for cranial ain internal rotational stability of the tibia

R Ben-Amoz

17:15-17:30 Effect of stabilisation method on postoperative complication rates and outcome after treatment of concomitant cranial cruciate ligament disease and medial patellar luxation

K.L. Perry

17:30-17:45 Inflammatory pattern of the infrapatellar fat pad in dogs with cruciate ligament disease

S. Forterre

Short communications soft tissue

AI MADA NEGREIROS

Chair: M. Cariou

16:30-16:45 Nano-encapsulated bilirubin protects murine pancreatic islet cells exposed to hypoxic stress

B.A.Fullagar - "Winner of best Residents' Forum presentation ACVS 2015"

16.45-17:00 Does the result of mitral valve repair depend on the severity of mitral valve disease?

M. Uechi

17:00-17:15 Treatment of canine sinonasal aspergillosis by sinusal and nasal depot therapy with clotrimazole under endoscopic guidance

B. Vedrine

17:15-17:30 Relationship between nasopharyngeal dimensions and middle ear effusion in brachycephalic breeds: A computed tomographic comparison of pugs and French bulldogs

D. Heidenreich

17:30-17:45 Owner satisfaction following radical otectomy in cats

C. Ragetly-Imbs

17:45-18:00 Comparison of long term outcome in cats with and without clinical inner ear disease undergoing ventral bulla osteotomy

V. Ortiz

Resident presentation

ALMADA NEGREIROS

18:15-19:10 Pathology for surgeons and Surgery residents

T. Scase

ECVS Annual Business Meeting for ECVS Diplomates mandatory

GRANDE AUDITÓRIO

18:15-19:15 ECVS Annual Business Meeting for ECVS Diplomates mandatory

Boat transfer on the Tejo from Belém to the City Center - free evening to explore Lisbon – first transfer 19.15

Saturday, 9 July

n	rt	ho	n۵	0	ł١	~
v	Iι	пυ	μa	U	ш	u

GRANDE AUDITÓRIO

Tendon and ligament disease

Chair:R. Whitelock

08:30-09:00 Tendon pathophysiology: Current kowledge and future clinical therapies

09:00-9:30 Achilles tendon rupture: what have we learnt so far?

S. Corr

09:30-10:00 "Stenosing tenosynovitis"

10.00-10.30 How I manage carpal hyperextension injuries?

P. Mich

10:30-10:45 Discussion

10:45-11:15 **COFFEE BREAK**

Chair: S. Corr

11:15-11:45 Collateral ligament- repair or not?

11:45-12:15 Pathophysiology of ligament degeneration, targets for future therapy??

E. Comerford

Lasers, Sports- and Regenerative Medicine

SOPHIA DE MELLO BREYNER

Lasers in soft tissue surgery

Chair: S. Bureau

08:30-09:15 Evidence base for therapeutic laser use in veterinary medicine

M. Suarez

09:15-09:45 Use of therapeutic lasers in soft tissue surgery cases

M. Suarez

09:45-10:15 Use and applications of diode laser in soft tissue surgery

J. Ladlow

10:15-10:30 **Discussion**

J. Ladlow / M. Suarez

10:30-11:00 COFFEE BREAK

Soft tissue

ALMADA NEGREIROS

Upper respiratory tract disease

Chair: G. ter Haar

08:30-09:00 Epiglottic retroversion

R. Doyle

09:00-09:30 Nasopharyngeal stenosis

B. Culp

09:30-10:00 Laryngeal resection in dogs and cats

L. Findji

10:00-10:30 Indications and use of peri-op mechanical ventilation for animals undergoing respiratory surgery

D. Chan

10:30-11:00 Discussion

11:00-11:30 **COFFEE BREAK**

Cellular therapies (Orthopaedics)

Chair: T. Sissener

11:00-11:25 Historical and legal aspects of regenerative medicine

W. Brehm

11:25-11:50 Regenerative medicine- what can we learn from our equine surgeon colleagues

M. Schramme

Intrahepatic shunts

Chair: S. Baines

11:30-12:15 Intrahepatic shunts: Treatment options and critical evaluation of coil embolization

B. Culp

12:15-13:00 Intrahepatic shunts: maximally invasive surgery

M. Tivers

12:15-12:45 Strategies in rehabilitation of tendons, 11:50-12:15 Stem cells and ligament repair: Translational aspects in dogs and ligaments and muscles humans. C 7ink 13 00-14 30 LUNCH BREAK 12:45-13:15 How I manage ,Achilles complex' D. Spreng tendinopathy 12:15-12:45 Platelet therapy for musculoskeletal disease P Mich A Gines 12:45-13:00 Discussion 13.15-14.45 LUNCH BREAK 13:00-14.45 LUNCH BREAK **COTINELLI TELMO** 13:30-14:15 Meet the expert – Intra-operative near-infrared imaging of cancer D Holt

DACIANO DA COSTA

13:30-14:15 Meet the expert – Strategies for challenging articular fractures

L. Guiot

SOPHIA DE MELLO BREYNER

13:30-14:15 AVSTS research forum lunchtime meeting at ECVS 2016



Short communications – neuro & ortho

GRANDE AUDITÓRIO

Chair: P. Lafuente

14:45-15:00 Oxidative stress results in increased expression of osteoarthritis genes in canine chondrocytes

K Pollock

15:00-15:15 Needle arthroscopy (NA) for elbow joint exploration in dogs. A cadaveric study

V. Viateau

15:15-15:30 Influence of plates in fracture healing and re-fracture in small breed dogs with distal radioulnar fractures: a multicentre retrospective study

K. Edamura

15:30-15:45 "Bottom-hung window" trauma in cats: neurological evaluation and outcome G. Gradner

15:45-16:00 Associations between thoracic vertebral anomalies or environmental parameters, with thoraco-lumbar myelopathies in a cohort of 658 French Bulldogs

P. Moissonnier

Short communications – Laparoscopy

SOPHIA DE MELLO BREYNER

Chair: E. Viguier

14:45-15:00 Electrosurgery reduces blood loss and post-operative discharge compared to scalpel alone for midline coeliotomy

L. Meakin

15:00-15:15 The pressure-volume curve during capnoperitoneum in dogs

M. Dorn

15:15-15:30 Ligation of the mesovarium in dogs with a self-locking resorbable implant – feasibility and comparison to suture ligation

O.V. Höglund

Short communications – soft tissue

ALMADA NEGREIROS

Chair: M. Cariou

14:30-14:45 Grading of small animal surgical complications using a modified Clavien-Dindo classification system — an association for veterinary soft tissue surgery (AVSTS) research cooperative (ARC) study

I Nicholson

14:45-15:00 Evaluation of risk factors for retained surgical sponges: A survey of veterinary practitioners

F. Reina

15:00-15:15 Effect of surgical approach on complications progression free interval and overall survival in cats with feline mammary adenocarcinoma

F. Gemignani

15:15-15:30 Global gene expression analysis of canine cutanous mast cell tumours: Identification of novel biomarkers predictive of metastasis

K.L. Blacklock Bowlt

15:30-15:45 Altered hepatic gene expression in cats with congenital portosystemic shunts M. Tivers

15:45-16:00 Effects of thiopentone propofol and alfaxalone on laryngeal motion during oral laryngoscopy in healthy dogs
T. Smalle

16:00-16:30 **COFFEE BREAK**

Poster session - soft tissue & orthopaedic combined

GRANDE AUDITÓRIO

16.30-17.30

Chair: S. Bureau and E. Schnabl-Feichter

During Friday 4 soft tissue- and 4 orthopaedic posters of the two lists below will be selected for presentation:

Posters - orthopaedic

Polyypropylene mesh augmentation of canine common calcaneal tendon lacerations: laboratory analysis and clinical experience in eight cases W. McCartney

Increased synovial fluid concentration of hyaluronic acid after oral administration in dogs with anterior cruciate ligament injury.

I. Serra Aguado

Video assisted removal of lead pellet fragments from the vertebral canal following gunshot injury and long term outcome in a cat.

L. Matres Lorenzo

Surgical treatment of thoracic hemivertebra in dogs: surgical description and preliminary reports on 4 dogs

Q. Cabon

Electrocautery technique for proximal tibial epiphysiodesis in Labrador puppies

L. Muzzi

Posters - soft tissue

Comparison of antibacterial efficiency of polyhexanid cold atmospheric argon plasma and saline in treatment of canine bite wounds.

M Noiff

Abdominal sarcoma secondary to gossypiboma in a cat I.R. Marques Ribeiro

Aberrant conjunctival overgrowth in rabbit – case report I.R. Marques Ribeiro

Concurrent cranial and caudal sartorius muscle flaps for reconstruction of an abdominal wall defect after resection of a high grade rhabdomyosarcoma in a dog

C. Rubiños Alonso

Pharmacokinetic comparison of 2 buprenorphine formulations after oral transmucosal administration in cats

B. Gulledge

Clinical topographical anatomy of the gastroesophageal junction in the cat A. Voutsinou

Posters - orthopaedic (cont.)

Caudal cruciate ligament rupture associated with negative tibial plateau angle: Correction using a CORA-based cranial tibial opening wedge.

S. Vincenti

Practical use of weight-bearing standing radiography in dogs with rupture of the cranial cruciate ligament

K.Edamura

Surgical treatment of lumbosacral discospondylitis with gentamicinimpregnated PMMA cement and omentalization through a ventral approach- a case report

M. Manou

Treatment of an aneurysmal bone cyst with combined bone grafting and a synthetic biomaterial in a dog- A case report

M. Manou

Does plasma rich platelet have a role in the treatment of dogs with osteoarthritis? The effect of matrix metalloproteinases 2 9 and cytokines profiles

M. Ancan

Posters - soft tissue (cont.)

Gastric dilation volvulus and focal splenomegaly in a pet Guinea pig with urethral calculus

R. Schuenemann

Temporary abdominal packing for management of persistent hemorrhage from hepatic tumor resection sites in 3 dogs

R.Hardie

Persistent urachus and paired umbilical arteries with septic peritonitis in a 6-month-old Boxer

R Schuenemann

3D-reconstructed computed tomography and surgical treatment of aberrant right subclavian artery in two kittens

P. Cinti

Seasonal influence on the presentation of cats with urethral obstruction in the northern United States

J. Sumner

Evaluation of suture length to wound length (SL:WL) ratio in an *in vitro* abdominal closure model

B. Degasperi

Smooth muscle actin and interstitial collagen following variable periods of renal ischemia in cats.

C. Schmiedt

Dissecting intramyocardial hematoma after mitral valve repair In five dogs. M. Uechi



Closing Session – State of the art – Jörg Auer lecture

GRANDE AUDITÓRIO

Chair: H. L'Eplattenier


17:45-18:30 What can veterinary surgeons learn from human laparoscopic techniques?

Dr. Novo de Matos

18:30-19:00 Awards and closing remarks

Farewell

20:30-02:00 Farewell Party - dinner with fingerfood at the Pátio da Galé



Large animal programme 25th Annual Scientific Meeting July 7–9, 2016

Wednesday, 6 July

Pre-congress wet-labs

UNIVERSITY OF LISBON

08:00-17:30 Equine arthroscopy, bursoscopy and tenoscopy

C. Kawcak, M. Smith, O. Simon, D. Richardson supported by Karl Storz GmbH & Co. KG

08:00-17:30 Equine upper respiratory endoscopy and laser surgery

B. Woodie, J. Perkins, L. Vlaminck, A. Fürst supported by Karl Storz GmbH & Co. KG

Thursday, 7 July

Resident sessions

CENTRO CULTURAL DE BELÉM - LUIS DE FREITAS BRANCO

13:00-14:00 ECVS Examination: What to expect?

C. Tessier and P. Clegg

14:00-16:00 Bovine cases - presentation and discussion

K. Nuss, L. Vlaminck

Thursday, 7 July (cont.)

Start of the main programme

CENTRO CULTURAL DE BELÉM - FOYER EUGÉNIO DE ANDRADE

15:00-16:45 Registration

Opening Session – State of the art

GRANDE AUDITÓRIO

Chair: A. Martens

16:45-17:45 Current challenges in orthopedic surgery

Dr. Jacinto Monteiro

Resident Forum

PEQUENO AUDITÓRIO

Chair: A. Martens

18:00-18:15 Trans-endoscopic laser fenestration of ventral and dorsal concha using a contralateral nostril apporach and J-manoeuvre

F. Kolos Discussant: J. Perkins

18:15-18:30 Anatomical description of the boundry of the proximal equine esophagus and its surgical implications on prosthetic laryngoplasty in horses

O. Brandenberger Discussant: T. Greet

18:30-18:45 SAA aids diagnosis of equine synovial sepsis

C. Robinson Discussant: F. Pille

Thursday, 7 July (cont.)

18:45-19:00 Haematogenous septic arthritis in foals: short- and long-term outcome and analysis of factors affecting prognosis

L. Wright Discussant: M. Schramme

19:00-19:15 The importance of mineralisation within equine tendons and ligaments

E. O'Brien Discussant: P. Clegg

19:15-19:30 Laparoscopic evaluation of umbilical disorders in calves: description of the technique and comparison with ultrasonography and laparotomy

M. Robert Discussant: K. Nuss

19:30-19:45 Duration of action of mepivicaine and lidocaine in equine palmar digital perineural blocks in an experimental lameness model

M. Hoerdemann Discussant: R. van Weeren

19:45-20:00 Treatment and outcome of luxations of the superficial digital flexor tendon from the calcaneal tuber

M. Federici Discussant: C. Kawcak

20:00-20:15 Applicability and effect of vacuum-assisted closure after median laparotomy in horses

M. Gaus Discussant: D. Verwilghen

20:15-20:30 Structure and innervation of the equine supraspinous ligaments

A. Ehrle Discussant: J. Kidd

Welcome get together

CENTRO CULTURAL DE BELÉM

20:30-23:00 Welcome get together at the Centro Cultural de Belém CCB - Restaurant and Terrace Vitorino Nemésio

Friday, 8 July

In depth - the equine neck

PEQUENO AUDITÓRIO

Chair: D. Loyd

08:30-08:50 Ultrasonography of the neck

F David

08:50-09:20 Experiences with computed tomographic imaging of neck pathology

M. Kristoffersen

09:20-09:55 Historical evolution, experience and expected outcomes of cervical vertebral stenotic myelopathy surgery

J. Walmsley

09:55-10:20 Plate fixation in neck surgery: the way forward?

F. Rossignol

10:20-10:30 Discussion

10.30-11.00 **COFFEE BREAK**

Short communications - general

PEQUENO AUDITÓRIO

Chair: S. Monteiro

11:00-11:15 Treatment of mandibular brachygnathia by corrective osteotomy using 2 short locking compression plates

T. Spoormakers

11:15-11:30 What do we know about naso-frontal suture periostitis? A review of cases from a multicentre study

D. Verwilghen

 $11:30-11:45 \quad \textbf{Clinical and ultrasound monitoring protocol of intestinal motility in healthy horses after systemic morphine administration}$

C. Tessier

11:45-12:00 The influence of negative pressure wound therapy on second intention wound healing in the equine distal limb: a randomized controlled experimental study

I Van Hecke

12:00-12:15 Modified nerve transplantation technique for treatment of recurrent laryngeal neuropathy in horses by tunneling the first or second cervical nerve through the crico-arytenoideus dorsalis muscle

F. Rossignol

12:15-12:30 Racing performance of Thoroughbred racehorses following treament of medial deviation of the aryepiglottic fold by transendoscopic laser resection.

T. Barnett

12:30-14:00 LUNCH BREAK

GLICINIA QUARTIM

13:00-13:45 Meet the expert – The role of subchondral bone in joint pain, and treatment

C. Kawcak

GRANDE AUDITÓRIO

13:20-13:50 Information session for residents and supervisors: credentials / grants / exam



In depth: Urogenital

	ITORIO	

Chair: T. Spoormakers

14:00-14:25 Penile amputations: multitude of choices but how to choose and perform properly

B Woodie

14:25-14:50 The most common procedure: castration. Primary closure or second intention healing? -Debate

H O'Neil and F Theiss

14:50-15:20 Ovario-hysterectomies: techniques and outcomes

B. Woodie

15:20-15:45 Surgical approaches to bladder stones

F. Rossignol

15:45-16:00 Discussion

16:00-16:30 COFFEE BREAK

Short communications

LUIS DE FREITAS BRANCO

Chair: F. David

14:00-14:15 Racing performance of Standardbred trotting horses undergoing surgery of the carpal canal compared to age- and sex-matched controls.

J. Carmalt

14:15-14:30 Clinical and tenoscopic findings in the carpal flexor sheath of 242 horses

S 7etterström

14:30-14:45 Trivalent streptococcal exotoxin vaccine prevents oligofructose induced laminitis

D. Wilson / presented by J. Carmalt

14:45-15:00 Magnetic resonance imaging of equine tarsal disorders - 34 clinical cases

M. Waselau

15:00-15:15 *In vivo* effects of a single intra-articular injection of 2% lidocaine or mepivicaine in healthy horses

D.M.T. Adler

15:15-15:30 Evaluation of the pharmacokinetic properties of a combination of penicillin and amikacin administered by regional limb perfusion to standing horses

R.D. Dahan

15:30-15:45 Heritability and prevalence of selected osteochondrosis lesions in Thoroughbred horses

J.W. Russell

15:45-16:00 The effect of acupuncture on objective and subjective gait parameters in horses

D. Bolt

16:00-16:30 COFFEE BREAK

Short Communications

PEQUENO AUDITÓRIO

Chair- L Lamas

16:30-16:45 Standing lumborosacral epiduroscopy in horses

B.D. Shrauner - Winner of best Residents' Forum presentation ACVS 2015"

16:45-17:00 The stability of local anaesthetics used for lameness evaluation in horses

D M T Adler

17:00-17:15 Ultrasound guided, tendon sparing, lateral navicular bursocentesis in 26 standing horses

K. Nottrott

17:15-17:30 The influence of perfusate volume on amikacin concentration in the metacarpophalangeal joint following cephalic regional limb perfusion in standing horses

G Kelmer

17:30-17:45 Cytokine and microRNA changes within equine autologous conditioned serum; comparison of two commercially available products

S. Taylor

17:45-18:00 Inertial motion units to assess the distribution of gait kinematics in healthy Icelandic horses: a portable option for gait analysis in the field

A. Cruz

Resident presentation

PEQUENO AUDITÓRIO

18:15-19:00 Urogenital surgeries

B. Woodie

ECVS Annual Business Meeting for ECVS Diplomates mandatory

GRANDE AUDITÓRIO

18:15-19:15 ECVS Annual Business Meeting for ECVS Diplomates mandatory

Boat transfer on the Tejo from Belém to the City Center - free evening to explore Lisbon - first transfer 19.15

Saturday, 9 July

Short communications - orthopaedic

PEOUENO AUDITÓRIO

Chair: M. Wilke

08:30-08:45 The antimicrobial activity of local anaesthetics against equine bacterial isolates

D.M.T. Adler

08:45-09:00 Early tenogenic differentiation in an in vitro tendon regeneration model

J. Burk

09:00-09:15 Outcome of ventral fusion of 2 or 3 cervical vertebrae with a locking compression plate in 8 horses

C. Kühnle

 $09:15-09:30 \ \ \textbf{Profiling long-term consequences of interference injuries to the palmar aspect of the fore limbs in Standardbred racehorses in training}$

I. Dabbene

09:30-09:45 Rehabilitative legwear for flexor apparatus injuries - skin marker derived kinematics

B.R. Pugliese

09:45-10:15 **COFFEE BREAK**



PEQUENO A	UDITÓRIO	LUIS DE FRE	ITAS BRANCO
	Chair: A. Fürst		Chair: T. Greet
10:15-10:40	How advances in intraoperative imaging techniques allowed improvement in fracture fixation D. Richardson	10:15-10:40	Dynamic laryngeal collapse - an obscure disorder in an obscure breed? C. Fjordbakk
10:40-11:05	CT guided repair of fractures of the proximal phalanx and metacarpal/metatarsal condyles in TB racehorses M. Smith	10:40-11:05	Overground endoscopy findings following prosthetic laryngoplasty for management of RLN S. Barakzai
	Bone cyst surgery: how can CT help M. Jackson	11:05-11:30	management of DDSP
11:25-11:45	Techinque and results of CT guided repair of fractures within the hoof capsule D. Richardson	11:30-11:55	P. Pollock Overground endoscopy findings following largyngeal tieforward for management of DDSP
11:45-12:05	Current and future applications of CT in equine orthopaedics		T. Barnett
12:05-12:30	C. Kawcak Discussion	11:55-12:30	Discussion panel: Upper airway disorders - surgery or not - What to do?
12.03-12.30	Discussion		B. Woodie, C. Fjordbakk, S. Barakzai, P. Pollock, T. Barnett
12:30-14:00	LUNCH		
GLICINIA QU	JARTIM		

13:00-13:45 Meet the expert – Tricks and pitfalls in arthroscopic guided fracture repair

D. Richardson

AMADEO DE SOUZA-CARDOZO

In depth: Strategies for post surgical rehabilitation

PEQUENO AUDITÓRIO

Chair: F. Pille

14:00-14:25 Translational rehabilitation from human to horse: strategies for tendon rehabilitation

P. Clegg

14:25-14:50 Rehabilitation of equine tendon injuries

R. Smith

 $14:50\text{--}15:10 \hspace{0.2cm} \textbf{Tendon mechanobiology and further research opportunities.} \\$

C. Thorpe

15:10-15:35 Equine rehabilitation centers: a step too far?

C. Kawcak

15:35-16:00 Discussion - What do I advise and why?

- Tendon rehabilitation P. Clegg
- Fracture rehabiliattion D. Richardson
- Post arthroscopy rehabilitation H.O'Neil
- Soft tissue surgery rehabilitation B. Woodie

16:00-16:30 **COFFEE BREAK**

Short communication

LUIS DE FREITAS BRANCO

Chair: J. Perkins

14:00-14:15 Nasal septum resection performed with the horse standing - 9 horses

P. Brink

 $14:15\text{-}14:30 \hspace{0.2cm}\textbf{Effect of viral proteins on equine dermal fibroblasts}$

C. Théoret

14:30-14:45 Laparoscopic assisted surgery for treatment of "extended" septic funiculitis in the horse

M. Röcken

14:45-15:00 Topical acyclovir treatment of occult equine sarcoids: an *in vitro* and *in vivo* study

M. Haspeslagh

15:00-15:15 Environmental enrichment in hospitalised horses reduces stereotypic behaviour and reactivity associated with manipulation and treatments

C. Mespoulhes-Rivière

15:15-15:30 A comparison of a modified laparoscopic technique for cryptorchidectomy and conventional open cryptorchidectomy in horses

P. Ruzickova

15:30-15:45 Can the hoof be shod without limiting the hoof mechanism J. Brunsting

15:45-16:00 Glycocalyx degradation after intestinal resection surgery in horses

G. Marañon

16:00-16:30 **COFFEE BREAK**

Poster Session

PEQUENO AUDITÓRIO

16:30-17:30 D. Verwilghen and M. Smith

During Friday 8 of the following posters will be selected for presentation:

How magnetic resonance imaging changed treatment of equine fetlock pathology

M. Waselau

Mesenchymal stem cells colonize platelet rich fibrin, a mix for bio-scaffold applications

G. Cuevas Ramos

Surgical treatment of a fibrous dysplasia in a maxillary sinus of a horse

L.J. Ezquerra Calvo

Relationship between biomarkers of cartilage in serum and degenerative joint disease in Lusitano horses

S. Monteiro

Persistence of fungal hyphae within nerves as a possible cause for treatment failure in a horse with gutteral pouch mycosis U. Delling

Risk factors and incidence of catastrophic musculoskeletal injuries in Spanish Thoroughbred horses

J. Lopez-Sanroman

Ultrasonographic features of pedunculated lipomas in two horses

J. Lopez-Sanroman

Two-phase minimally invasive ovariohysterectomy in the mare

F. David

Standing laparoscopic partial closure of the inquinal canal in stallions

A. Vitoria



Successful treatment of a large third degree perineal laceration using self-inflating tissue expanders C. Tessier

Scintigraphy as a predictor of stifle pathology - correlation of scintigraphic and arthroscopic findings in 29 horses

Enucleation in equids with and without the use of an orbital meshwork implant: a retrospective study of 37 cases K. Nottrott

Application and reliability of the composite orthopaedic pain scale in horses with induced orthopaedic pain C. Gittel

Overground endoscopy, 378 examinations in 319 falt Thoroughbred racehorses: analysis of diagnosis, treatment and racing performance, 2010-2015 L. Smith

Treatment of MRI diagnosed bone edema / fissure lines by drilling and translesional lag screw fixation - 18 cases M. Diekstall

Experimental evaluation of cortical screw placement into the third phalanx of healthy, standing, sedated horses S. Izing

 $\begin{tabular}{ll} \textbf{Modified technique for common carotid artery transposition in standing horses} \\ \textbf{H.A.Tapio} \end{tabular}$

Closing Session – State of the art – Jörg Auer lecture

GRANDE AUDITÓRIO

Chair: H. L'Eplattenier

17:45-18:30 What can veterinary surgeons learn from human laparoscopic techniques?

Dr. Novo de Matos

18:30-19:00 Awards and closing remarks

Farewell

20:30-02:00 Farewell Party - dinner with fingerfood at the Pátio da Galé

26th Annual Scientific Meeting July 13–15, 2017

Edinburgh International Conference Centre EICC, Scotland

The deadline for abstract submission is **November 15, 2016 - 12:00 – noon GMT** please follow the instructions carefully! (www.ecvs.org)

European College of Veterinary Surgeons ECVS c/o Vetsuisse Faculty University Zürich Winterthurerstrasse 260, CH-8057 Zürich, Switzerland Phone: +41 -44-635 8492 / Fax: +41 -44-313 0384 email: info@ecvs.org / www.ecvs.org

